
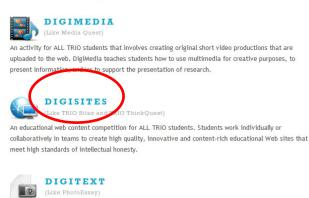
TRIO Quest 2012 Creating a DigiSites Entry

- 1. http://uwtrio.org
- 2. Click TRIO Quest



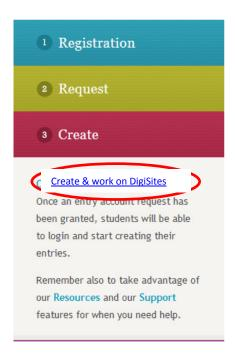
3. Click the TQ activity you want to Create (e.g., DigiMedia, or DigiSites, or DigiText)

2012 TRIO Quest Activities



A short, simple, creative activity for ALL TRIO students that introduces students to the compelling interaction possible between text and images and encourages research, reflection, and creative expression.

4. Click "Create & work on [Digi...] Entry



5. Login using your Account Entry and password given to you by your coach/instructor.

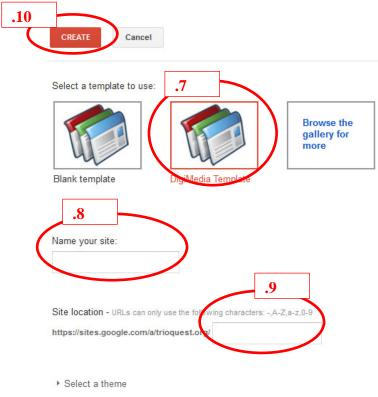
NOTE: you must use the TQ Account entry and password to get to the correct TQ pages.

Username:		
	@trioquest.org	
Password:		
Stay signed in		
	Sign in	

6. Click Create An Entry (all TQ activity pages are consistent with these choices)

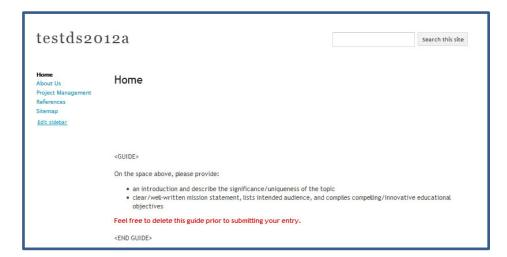
	DigiSites			
	DigiSites is a activity for ALL TRIO students to introduce them to the challenges of conducting and expressing solid academic research on the web. See full overview \sim			
(CREATE AN ENTRY	DigiSites Guidelines	DigiSites Resources	
	WORK ON EXISTING ENTRY	 2012 TRIO Quest Rules 2012 DigiSites Rules 	 Writing, Research and Citation 	
	SUBMIT AN ENTRY Deadline: August 10, 2011, 8PM PDT	 2012 DigiSites Rubrics 2012 DigiSites Winning Tips Find a Perfect Topic Find a Perfect Topic Example Attributing Creative Commons 	Working with Google Sites Working with Images Working with Audio Working with Video Release Form (under 18) Release Form (over 18)	

- 7. Make sure the Dig... Template is highlighted/selected.
- 8. Give your site a name (This should be the name of your topic; NOTE if your class is creating many entries on the same topic, possibly name the site with the topic plus a number; e.g., Water Test 1, Water Test 2, etc.)
- Fill in the URL to indicate the name of your site;
 e.g., <u>https://sites.google.com/a/trioquest.org/watertest1</u>
- 10. Click CREATE in the top left



+ Moro ontions

11. You will see the Digi... Template; in this case it is a DigiSites template.



12. Follow the template instructions to complete your activity. (NOTE: see specific instructions, rubrics, and rules for each TQ activity.)